WWINMAN[®]

Clamp Series

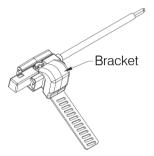
WST is designed for WT-32 & WT-40 & WT-50 & WT-65 & WT-75 series sensor on tie-rod cylinders.



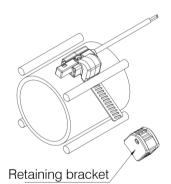
How to mount:

Step 1

Fix sensor on bracket with 2mm hexagon wrench or flathead screwdriver.



Step 3 Slide the retaining bracket on to the band.



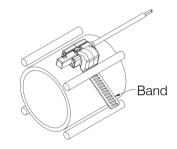
How to dismount:

Step 1 Use 2mm hexagon wrench release the screw for 2~3 turns.

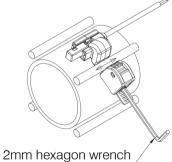




Step 2 Insert the band between cylinder tube and tie-rod.



Step 4 Adjust by moving bracket to most ideal sensing position and tighten screw. (Torque:5~7kgs).



Step 2 Use 2mm hexagon wrench to lift up the screw cap to remove the retaining bracket.

