

WINMAN SOLENOID VALVES

WSVC.S08 Valve Series



SAE Cartridge - 250 bar Directional Valve - 3/2 Seated type

Description

A Solenoid operated, 3 way 2 positions, seated type, direct acting, screw-in hydraulic directional cartridge valve.

In the de-energized mode, the SVC0.S08 allows flow bidirectionally between ports 2 and 3, while blocking flow at 1. In this stage the leakage on port 1 is very limited.

In the energized mode, bidirectional flow is allowed between ports 1 and 2, while flow is blocked at 3 with a low leakage.

The rigid design using a 1-piece body contributes to minimize the effect of eccentricities in cavity and provides great reliability. Low pressure drop thanks to optimized flow path.

Technical Features

All external surfaces are zinc plated and corrosion-proof.

All valve parts are made of high strength steel.

Poppet is hardened and micron finished to ensure minimal wear and extended service life.

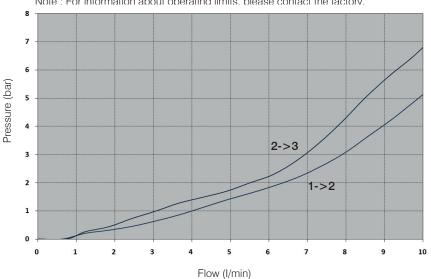
Coil seals protect the solenoid system.

Manual override option.

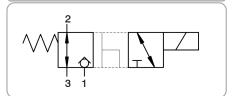
Industry SAE common cavity.

Performance Details

Note: For information about operating limits, please contact the factory.



Symbols



Technical Data

Maximum operating pressure: 250 bar

Maximum flow: 10 l/min

Leakage on port 1: max 5 drops/min @ 250 bar

Leakage: max 85 cm3/min @ 250 bar

Temperature: -30°C to 110°C

Fluids: Mineral-based or synthetics with lubricating properties at viscosities of 7.4 to 420 cSt

Minimum pull-in voltage: 85% of nominal

Orientation: no restrictions Installation torque: 35-40 Nm

Seal kit code: SK.035 and SK.027 (coil)

Weight: 0.140 kg

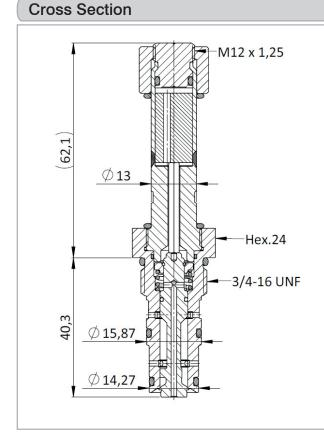
NOTE: The performance chart illustrates flow handling capacity 2 to 3 (de-en) and1 to 2 (en). P/Q curves are recorded at

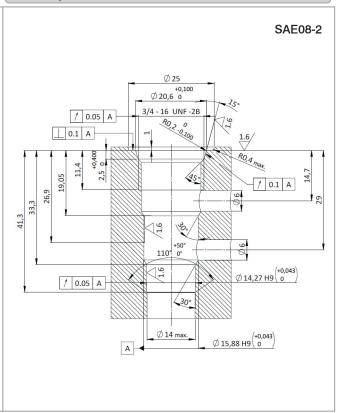
TOil = 40°C and 46 cSt



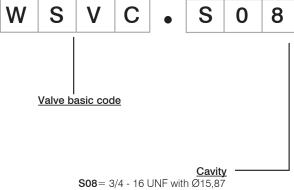
WINMAN SOLENOID VALVES

Cavity Details





Ordering Code



and Ø14,27 nose sizes

2 0 0 0 Flow path

As per hydraulic symbol on previous page. Transient state:all ports closed

Manual override

Marking

0=Standard factory marking Customized markings can be done upon request

Manual Override

THE TELEVISION OF THE TELEVISI	
Model Code	Type of override
0	No override
3	Push pin
4	Push knob
8	Screw

Coil



Use 22W coil to operate this valve.