WINMAN

WINMAN SOLENOID VALVES

WVA0.S08.A Valve Series



SAE Cartridge - 250 bar Directional Valve - 4/2 Spool Type

Description

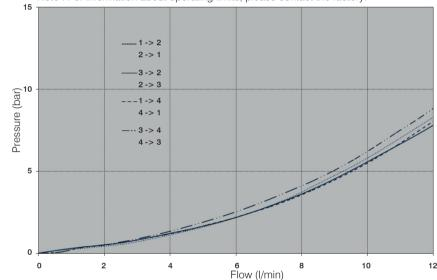
A solenoid - operated, 4-way, 2-position, spool-type, direct-acting, screw-in hydraulic cartridge valve. In the de-energized mode the SVA0.S08 flow paths are 1 to 4 and 3 to 2. In the energized mode the valve's spool shifts to open 1 to 2 and 3 to 4. The rigid design using a 1-piece body contributes to minimize the effect of eccentricities in cavity and provides great reliability. All ports are connected at crossover. Low pressure drop thanks to optimized paths.

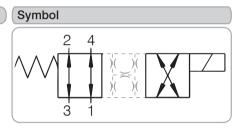
Technical Features

All external surfaces are zinc plated and corrosion-proof. All valve parts are made of high strength steel. Spool and cage are hardened and super-finished to ensure minimal wear and to extend service life. Coil seals protect the solenoid system. Industry SAE common cavity. Note : Standard sealing NBR (BUNA-N)

Performance Details

Note : For information about operating limits, please contact the factory.



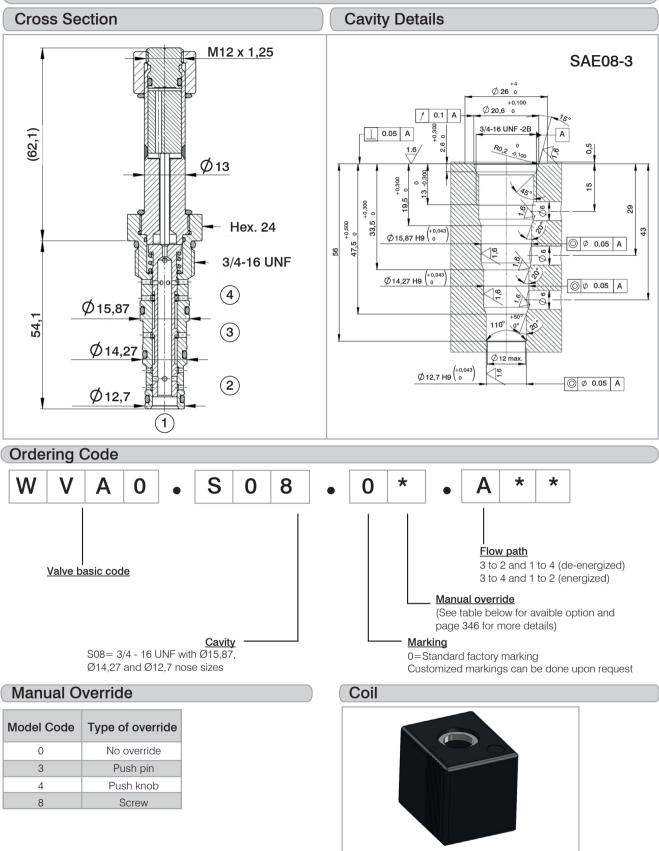


Technical Data

Maximum operating pressure: 250 bar Maximum flow: 12 l/min Internal leakage: max 150 cm³/min @ 250 bar Temperature: -30°C to 110°C Fluids: Mineral-based or synthetics with lubricating properties at viscosities of 7.4 to 420 cSt Minimum pull-in voltage: 85% of nominal Orientation: no restrictions Installation torque: 25-30 Nm Seal kit sono: SK.065 e SK.027(for coil) Weight: 0.160 kg NOTE: The performance chart illustrates flow handling capacity 3 to 4 and 2 to 1 (energized)

WWINMAN[®]

WINMAN SOLENOID VALVES



Use 22W coil to operate this valve.